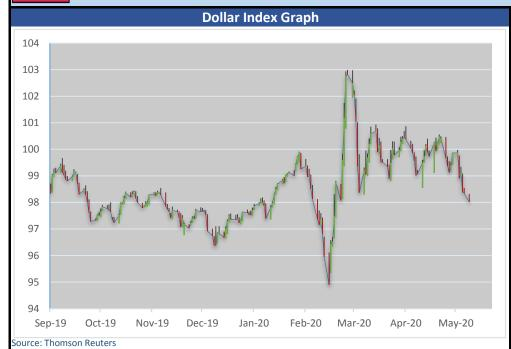
WEEKLY FOREIGN EXCHANGE OUTLOOK 01 Jun 2020 - 05 Jun 2020





- Dollar Outlook
- The dollar is foreseen to fluctuated amid the Hong kong tensions, boosting demand for safe asset. However, both European fiscal and monetary policies also on focus.
- •Market wait for Friday's May non-farm payrolls report that expected to be another 7m jobs expected to be lost. Moreover, The ADP payrolls is expected to shed another 9m jobs on the 20m number in April pushing the unemployment rate up from 14.7%.

Lower Bound	98.16	Upper Bound	100.90
Forecast	Neutral		

Dollar News

- •The dollar was down with investor risk appetite increased by ever more countries cautiously loosening lockdowns to curb the COVID-19 virus and increased hopes of economic recovery from the virus's impact. Meanwhile, the Japanese government to end its state of emergency
- •Moreover, USD edged lower as safe haven amid optimism over the global recovery given positive news of a potential coronavirus vaccine.
- Nevertheless, the dollar rebounded due to tensions between China and US over the new security law for Hong Kong. "My announcement today will affect the full range of agreements that we have with Hong Kong, from our extradition treaty, to our export controls and technologies," Trump said.

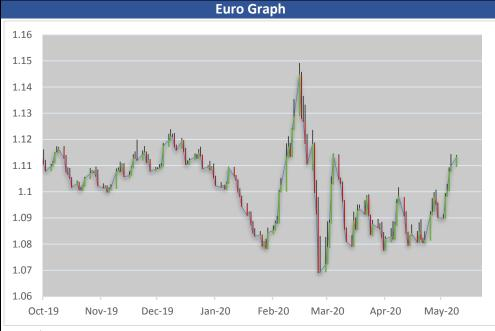
Dollar Index Performance					
99.86	Monthly High	100.87			
99.80	Monthly Low	97.95			
97.95	30 Days Average	99.62			
99.98	90 Days Average	99.19			
97.95	YTD Change	+1.69%			
	99.86 99.80 97.95 99.98	99.86 Monthly High 99.80 Monthly Low 97.95 30 Days Average 99.98 90 Days Average	99.86 Monthly High 100.87 99.80 Monthly Low 97.95 97.95 30 Days Average 99.62 99.98 90 Days Average 99.19		

Dollar I	ndex Economic Ex	vents .		
Events	Period	Date	Forecast	Previous
Markit Mfg PMI Final	May	1-Jun		39.8
ISM Manufacturing PMI	May	1-Jun	43.0	41.5
Markit Comp Final PMI	May	3-Jun		36.4
Markit Svcs PMI Final	May	3-Jun		36.9
Factory Orders MM	Apr	3-Jun	-12.5%	-10.3%
ISM N-Mfg PMI	May	3-Jun	44.0	41.8
Initial Jobless Claims	30 May, w	, 4-Jun	1,800k	2,123k
Non-Farm Payrolls	May	5-Jun	-8,250k	-20,500k
Unemployment Rate	May	5-Jun	19.7%	14.7%
Average Earnings YY	May	5-Jun	8.4%	7.9%

WEEKLY FOREIGN EXCHANGE OUTLOOK 01 Jun 2020 - 05 Jun 2020 **Thai Baht** Thai Baht Graph **Thai Baht News** • The baht dropped along with other EM currencies on risk-off sentiment as 33.5 deterioration in China-US ties compounded ears of a slower recovery from the 33 economic damage weakened by the pandemic. • Thailand's manufacturing production index (MPI) in April become at 79.04, the 32.5 lowest level since November 2011 by the lockdown and curfew, the drought, 32 private sector wariness of the Covid-19 pandemic continuing and weak confidence in the economy. 31.5 • Three executive decrees backing loans of 1.97 trillion baht to pay for Covid-19 31 relief passed the Lower House on Sunday. The House of Reprsentatives voted 274-0 with 207 abstentions for the decree to authorise the Finance Ministry to borrow 30.5 about 1 trillion baht to fund the government's economic and social rehabilitation 30 plans in the aftermath of the Covid-19 pandemic. Thai Baht Performance 29.5 **Last Week Close 31.88** THB/USD **Monthly High 31.82** THB/USD Week Open **31.89** THB/USD **Monthly Low 31.75** THB/USD 29 Dec-19 Jan-20 Feb-20 Mar-20 Apr-20 May-20 Jun-20 **Week Close** Nov-19 **31.80** THB/USD **30 Days Average 32.18** THB/USD **Weekly High** 90 Days Average **32.01** THB/USD **31.90** THB/USD Source: Thomson Reuters **Thai Baht Outlook Weekly Low YTD Change 31.80** THB/USD +6.05% • Investors still focus on pandemic situation and government policy after Japan Thai Baht Economic Events is considering easing entry restrictions on people from Thailand, Vietnam, Australia and New Zealand. **Events** Period Date Forecast Previous More tensions between the U.S. snd china will mean that risk sentiment Manufacturing PMI SA May 1-Jun 36.8 remains fragile in Emerging market and pressured EM currencies. •U.S.President CPI Headline Inflation 5-Jun -2.99% May Trump plan to begin the process of eliminating policy exemptions that give Hong CPI Core Inflation YY May 5-Jun 0.41% Kong different and special treatment. 31.63 **Upper Bound** 32.40 Lower Bound Depreciation Forecast

WEEKLY FOREIGN EXCHANGE OUTLOOK 01 Jun 2020 - 05 Jun 2020





Source: Thomson Reuters

Lower Bound

Forecast

• This week the ECB will likely leave the deposit rate unchanged at -0.50%. The most recent Pandemic Emergency Purchase Program is worth €750 billion and may run out of cash in the autumn.

Euro Outlook

• Economist expect the ECB to expand PEPP by EUR500 billion and to continue asset purchases until at least the middle of next year.

Upper Bound

1.1115

			_	.ui O i	ACAA

- •Last week, the euro weekly gained against the Dollar, buoyed by optimism increased after the EU announced a €750 billion coronavirus recovery fund that gave room for further positivity in Eurozone risk assets sent the currency to near three-month high.
- •While, German IFO Business Climate Index came in at 79.5 in May, better than last month's 74.2 while beating the consensus estimates pointing to a reading of 78.3.
- •The Germany's Retail Sales arrived at -5.3% MoM in April versus -12.0% expected and -4.0%
- The European Commission has proposed setting up a 15-billion-euro fund to invest in strategic companies that have been weakened by the COVID-19 crisis.

Euro Index Performance					
Last Week Close	1.0900 USD/EUR	Monthly High	1.1140 USD/EUR		
Week Open	1.0902 USD/EUR	Monthly Low	1.1115 USD/EUR		
Week Close	1.1098 USD/EUR	30 Days Average	1.0904 USD/EUR		
Weekly High	1.1144 USD/EUR	90 Days Average	1.0942 USD/EUR		
Weekly Low	1.0869 USD/EUR	YTD Change	-0.69%		

Dollar Index Economic Events				
Events	Period	Date	Forecast	Previous
Markit Mfg Final PMI	May	1-Jun	39.5	39.5
Markit Serv Final PMI	May	3-Jun	28.7	28.7
Markit Comp Final PMI	May	3-Jun	30.5	30.5
Unemployment Rate	Apr	3-Jun	8.2%	7.4%
ECB Refinancing Rate	Jun	4-Jun	0.00%	0.00%
ECB Deposit Rate	Jun	4-Jun	-0.50%	-0.50%
CPI Prelim YY	Feb	28-Feb	1.7%	1.7%

1.0709

Neutral

WEEKLY FOREIGN EXCHANGE OUTLOOK 01 Jun 2020 - 05 Jun 2020





Pound Sterling Outlook

- •The British pound still fluctuated with the Brexit headlines next week, as negotiations start back up. Meanwhile, the chief UK negotiator recently stated that the "European Union needs to come a long way to have an acceptable agreement."
- •Investors still focus on PM Boris Johnson is to fly to Brussels this month for his first personal talks with European leaders in more than four months as Downing Street tries to revive Brexit negotiations.

Pound Sterling News

- The British pound has rallied slightly during the thin trading session on Monday, while both the United States and the United Kingdom closed for various holidays.
- The currency was supported due to the announcement that UK Prime Minister Boris Johnson stated that outdoor markets and car dealers will reopen from June 1 while other non-essential retail will be able to open its doors from June 15.
- Nevertheless, the dovish commentary from Bank of England (BoE) policymaker Michael Saunders pressured the pair against USD. "I would not rule out negative rates, that does not mean I would necessarily rule it in," Saunders said.

Pound Sterling Performance				
Last Week Close	1.2164 USD/GBP	Monthly High	1.2414 USD/GBP	
Week Open	1.2178 USD/GBP	Monthly Low	1.2352 USD/GBP	
Week Close	1.2344 USD/GBP	30 Days Average	1.2330 USD/GBP	
Weekly High	1.2393 USD/GBP	90 Days Average	1.2525 USD/GBP	
Weekly Low	1.2162 USD/GBP	YTD Change	-6.61%	

Pound Sterling Economic Events					
Period	Date	Forecast	Previous		
May	1-Jun	40.7	40.6		
May	2-Jun	-1.0%	0.7%		
May	2-Jun	2.8%	3.7%		
Jun	3-Jun				
May	5-Jun		-0.6%		
	Period May May May Jun	Period Date May 1-Jun May 2-Jun May 2-Jun Jun 3-Jun	PeriodDateForecastMay1-Jun40.7May2-Jun-1.0%May2-Jun2.8%Jun3-Jun		

Lower Bound	1.2107	Upper Bound	1.2450
Forecast	Neutral		



WEEKLY FOREIGN EXCHANGE OUTLOOK

01 Jun 2020 - 05 Jun 2020





Australian Dollar Outlook

• Investors will keep eyes on the US-China tussle for fresh clues. Although concerns surrounding the US and China's rivalry over Hong Kong kept the Aussie pair. The Australian dollar is overly sensitive to the Chinese situation.

Upper Bound

0.6711

Australian Dollar News

- •The Australian Dollars as growing optimism about a global recovery from the COVID-19 pandemic drove investors into higher-yielding currencies.
- •While Australia's first quarter (Q1) Construction Work Done bounced of -3.0% prior and -1.5% forecasts to -1.0%, China's Industrial Profits for April shrank 4.3% YoY versus the previous fall of 34.9%.
- •Aussie was supported by RBA Governor Philip Lowe who sounds optimistic before the Senate Select Committee on the coronavirus (COVID-19). The policymakers said, "RBA will maintain its expansionary monetary policy until progress is made towards full employment and we are confident about inflation" Lowe said.

Australian Dollar Performance				
Last Week Close	0.6535 USD/AUD	Monthly High	0.6742 USD/AUD	
Week Open	0.6514 USD/AUD	Monthly Low	0.6663 USD/AUD	
Week Close	0.6666 USD/AUD	30 Days Average	0.6213 USD/AUD	
Weekly High	0.6683 USD/AUD	90 Days Average	0.6617 USD/AUD	
Weekly Low	0.6514 USD/AUD	YTD Change	-4.22%	

Australian Dollar Economic Events					
Events	Period	Date	Forecast	Previous	
Current Account Balance SA	Q1	2-Jun	6.3B	1.0B	
Net Exports Contribution	Q1	2-Jun	0.3%	0.1%	
RBA Cash Rate	Jun	2-Jun	0.25%	0.25%	
Real GDP QQ SA	Q1	3-Jun	-0.3%	0.5%	
Real GDP YY SA	Q1	3-Jun	1.4%	2.2%	
Building Approvals	Apr	3-Jun	-15.0%	-4.0%	
Retail Sales MM	Apr	4-Jun	-17.9%	8.5%	
Trade Balance G&S (A\$)	Apr	4-Jun	7,500M	10,602M	

0.6362

Appreciation

Lower Bound

Forecast

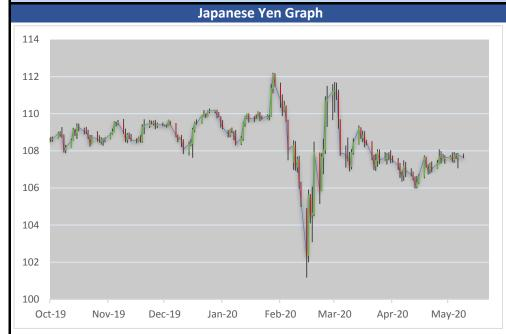


WEEKLY FOREIGN EXCHANGE OUTLOOK

01 Jun 2020 - 05 Jun 2020



Japaneseese Yen



Source: Thomson Reuters

Lower Bound

Forecast

Japanese Yen Outlook

- The Japanese Yen significantly appreciated against the dollar on Friday, it opens up the possibility of a move to the ¥106 level.
- •Market focus on growing optimism about a global recovery from the COVID-19 pandemic which is allowing the gradual reopening of economies that will pressured the safe-haven greenback

Upper Bound

108.26

Japanese Yen News

- The yen trade in narrow range against the dollar, while BOJ announced the policy interest rates and asset purchases were kept unchanged at the meeting.

 Nonetheless, a new lending program was launched to support small businesses struggling amid the coronavirus.
- •On Tuesday, Bank of Japan's (BOJ) Kuroda warned about downside risks to Japan's economy and BOJ stands ready to do more if required.
- •Last week, the Japanese government to end its state of emergency, adding to the increasing number of countries that are reopening their economies as the course of the coronavirus slows.
- Japan's Tokyo Consumer Price Index (CPI) for May rises beyond 0.2% YoY revised in April to 0.4%

Japanese Yen Performance				
Last Week Close	107.61 JPY/USD	Monthly High	107.85 JPY/USD	
Week Open	107.57 JPY/USD	Monthly Low	107.63 JPY/USD	
Week Close	107.77 JPY/USD	30 Days Average	109.43 JPY/USD	
Weekly High	107.94 JPY/USD	90 Days Average	109.06 JPY/USD	
Weekly Low	107.06 JPY/USD	YTD Change	-1.11%	

Japanese Yen Economic Events				
Events	Period	Date	Forecast	Previous
Jibun Bank Mfg PMI	May	1-Jun		38.4
Services PMI	May	3-Jun		21.5
Current Account NSA JPY	Apr	8-Jun		1,971.0B
GDP Rev QQ Annualised	Q1	8-Jun		-3.4%
GDP Revised QQ	Q1	8-Jun		-0.9%
GDP Cap Ex Rev QQ	Q1	8-Jun		-0.5%

106.29

Appreciation

TMU03 0-2021-1333



IMPORTANT DISCLAIMER

This material was prepared by a Treasury Marketing Unit, Bangkok Bank PCL, only. Any opinions expressed herein may differ from these by other departments. This material is prepared for informational purpose only, not to be an offer to the recipients to purchase or sale any financial instrument. The information herein has been obtained from other public sources and the rates informed are subject to change according to the market condition. The use of any information provided shall be on the recipients' discretion. Opinions and Assumptions in this document constitute the current judgment as of the date of the author only, do not reflect the opinions of Bangkok Bank, and are subject to change without notice. Neither Bangkok Bank nor any of its directors, officers, employees or advisors nor any other person make no representations or warranties of any kind, about the completeness, accuracy, reliability or suitability, of the information contained in this presentation and will not be liable for any loss or damage whatsoever arising from the use of any such information. Each recipient should carefully consider the risks associated and make a determination based upon the recipient's own particular circumstances entering into such transaction.