02 Nov 2020 - 06 Nov 2020



Source: Thomson Reuters

**Dollar Index** 



Dollar Outlook

- This week is full of risks for markets. The US presidential election on November 3 gains spotlight as Americans' future is at stake in the vote. Despite the poll showing that Biden takes the lead, chances are that Trump may be the next president if he wins the right states. However, it may take days until the final result as many people choose postal vote.
- The two-day FOMC meeting will be held on November 4- 5, but no change in policy rate is expected.

Lower Bound	92.54	Upper Bound	94.24
Forecast	Appreciation		

## Dollar News

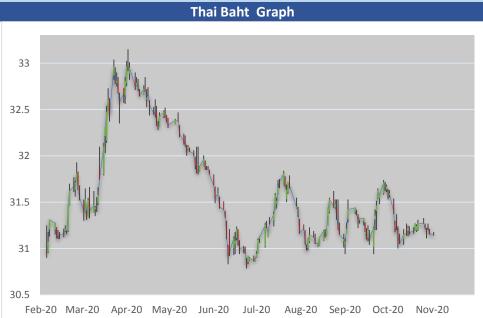
- The dollar fluctuated in an appreciating trend ahead of the US presidential election on November 3.
- Regarding the Coronavirus stimulus package, it is less likely that the agreement will be reached be for the coming election. United States Speaker of the House Pelosi and US Treasury Secretary Steve Mnuchin had been negotiating the package for weeks, but it was foreseen that the deal would not be reached before November 3. However, Trump promised on passing the package after the election.
- The currency faced the sell-off pressure on Thursday (29/10) after the economic report indicated that US economy strengthened in Q3. US GDP surged by 33.1% in the third quarter, beating the forecast at 32.0%.

Dollar Index Performance					
<b>Last Week Close</b>	92.77	<b>Monthly High</b>	94.74		
Week Open	92.76	<b>Monthly Low</b>	92.47		
Week Close	93.65	30 Days Average	93.60		
Weekly High	94.18	90 Days Average	93.94		
Weekly Low	92.74	YTD Change	-2.33%		

Dollar Index Economic Events				
Events	Period	Date	Forecast	Previous
Markit Mfg PMI Final	Oct	2-Nov		53.3
ISM Manufacturing PMI	Oct	2-Nov	55.8	55.4
Factory Orders MM	Sep	3-Nov	1.0%	0.7%
International Trade \$	Sep	4-Nov	-64.0B	-67.1B
Markit Comp Final PMI	Oct	4-Nov		55.5
Markit Svcs PMI Final	Oct	4-Nov		56.0
Initial Jobless Clm	31 Oct, w	v/c5-Nov	733k	751k
Non-Farm Payrolls	Oct	6-Nov	600k	661k
Unemployment Rate	Oct	6-Nov	7.6%	7.9%
Average Earnings YY	Oct	6-Nov	4.6%	4.7%

02 Nov 2020 - 06 Nov 2020

Thai Baht



Source: Thomson Reuters

Thai Baht Outlook

• Apart from the US election, investors are suggested to keep eyes on domestic political unrests. On Friday night (30/10), four anti-government protest leaders were rearrested right after the criminal court granted release from prison.

Thai	Baht	News
------	------	------

- The baht was volatile amid uncertainties toward domestic politics, global Coronavirus outbreaks and the coming US election.
- The currency strongly appreciated on Wednesday (28/10) following announcement from president Trump and Nancy Pelosi confirmed no US stimulus before the election. However, investors shifted to safe-haven dollar later on after Germany and France declared a 4-week nationwide lockdown, sending the baht higher.

Thai Baht Performance				
<b>Last Week Close</b>	31.27 THB/USD Monthly High	<b>31.20</b> THB/USD		
Week Open	31.29 THB/USD Monthly Low	<b>31.15</b> THB/USD		
Week Close	31.16 THB/USD 30 Days Average	<b>31.31</b> THB/USD		
Weekly High	31.33 THB/USD 90 Days Average	<b>31.27</b> THB/USD		
Weekly Low	<b>31.11</b> THB/USD <b>YTD Change</b>	+4.04%		

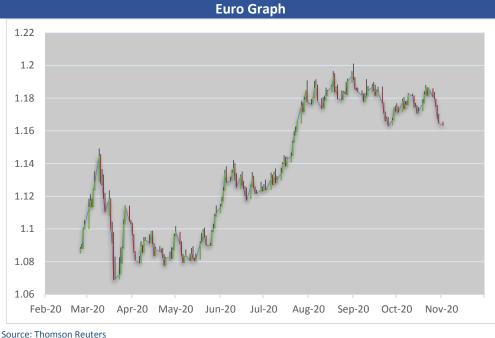
Thai Baht Economic Events					
Events	Period	Date	Forecast	Previous	
Manufacturing PMI SA	Oct	2-Nov		49.9	
Consumer Confidence Idx	Oct	5-Nov		50.2	
CPI Headline Inflation	Oct	5-Nov		-0.70%	
CPI Core Inflation YY	Oct	5-Nov		0.25%	
Forex Reserves	x Reserves 26 Oct, w/-6-Nov				
Currency Swaps	26 Oct, w/-6-Nov				

<b>Lower Bound</b>	31.01	Upper Bound	31.44
Forecast	Depreciation		

02 Nov 2020 - 06 Nov 2020



Euro



## Euro Outlook

- The European Commission is set to release an economic forecast for EU member on Thursday (5/11), so investors will be able to evaluate the economic performance and predict the measurements that may follow.
- Investors should focus on the economic data to be released. Providing that these figures are strong as its latest GDP, we may see a recovery in the euro.

## Euro News

- Last week was not a good week for the euro as it continued its lost. The currency was vulnerable amid concerns over the surge in Coronavirus cases in European countries. French President Emmanuel Macron declared the second national lockdown until at least the end of November, starting from last Friday (30/10). German Chancellor Angela Merkel also announced the one-month partial lockdown from November 2 in order to curb the rising number of Coronavirus infection.
- On Thursday (29/10), the European Central Bank (ECB) left policy rate and Pandemic Emergency Purchase Program (PEPP) unchanged. Still, ECB's Christine Lagarde hinted more stimulus in December and the policymakers will adjust their monetary policy based on upcoming forecasts

Euro Index Performance					
<b>Last Week Close</b>	1.19 USD/EUR Monthly High	<b>1.17</b> USD/EUR			
Week Open	1.19 USD/EUR Monthly Low	<b>1.16</b> USD/EUR			
Week Close	1.16 USD/EUR 30 Days Average	<b>1.18</b> USD/EUR			
Weekly High	1.19 USD/EUR 90 Days Average	<b>1.17</b> USD/EUR			
Weekly Low	1.16 USD/EUR YTD Change	+3.77%			

Dollar Index Economic Events				
Events	Period	Date	Forecast	Previous
Markit Mfg Final PMI	Oct	2-Nov	54.4	54.4
Markit Serv Final PMI	Oct	4-Nov	46.2	46.2
Markit Comp Final PMI	Oct	4-Nov	49.4	49.4
Producer Prices MM	Sep	4-Nov	0.3%	0.1%
Producer Prices YY	Sep	4-Nov	-2.4%	-2.5%
Retail Sales MM	Sep	5-Nov	-1.1%	4.4%
Retail Sales YY	Sep	5-Nov	2.8%	3.7%

<b>Lower Bound</b>	1.16	Upper Bound	1.19
Forecast	Depreciation		

02 Nov 2020 - 06 Nov 2020





Source: Thomson Reuters

## **Pound Sterling Outlook**

• The Bank of England (BoE) meeting is scheduled on Thursday (5/11), while it is widely expected that the bank will keep its policy rate unchanged. However, it is possible that the BOE may expand its quantitative easing program by GBP 100bn to tackle deteriorating economy.

## Pound Sterling News

- The pound sterling remarkably fluctuated last week amid various uncertainties.
- Regarding Brexit talks, it was reported that the negotiators had made progress towards resolving some of the biggest issues. This raised hopes a deal can be agreed before December. Despite the 7 days of intensive negotiations in London, EU chief negotiator Michel Barnier said that much remains to be done.
- British Prime Minister Boris Johnson announced on Saturday (31/10) that UK will enter the second national lockdown, staring from Thursday (5/11), after the country reached one million coronavirus cases. The lockdown is expected to last until December 2, while the measures will be will be announced on Monday (2/11).

Pound Sterling Performance					
<b>Last Week Close</b>	1.30 USD/GBP Monthly High	<b>1.30</b> USD/GBP			
Week Open	1.30 USD/GBP Monthly Low	<b>1.29</b> USD/GBP			
Week Close	1.29 USD/GBP 30 Days Average	<b>1.29</b> USD/GBP			
Weekly High	1.31 USD/GBP 90 Days Average	<b>1.29</b> USD/GBP			
Weekly Low	1.29 USD/GBP YTD Change	-2.75%			

Pound Sterling Economic Events				
Events	Period	Date	Forecast	Previous
Markit/CIPS Mfg PMI Final	Oct	2-Nov	53.3	53.3
Markit/CIPS Serv PMI Final	Oct	4-Nov	52.2	52.3
Markit/CIPS Cons PMI	Oct	5-Nov	55.0	56.8
BOE Bank Rate	Nov	5-Nov	0.10%	0.10%
GB BOE QE Corp	Nov	5-Nov	20B	20B
BOE MPC Vote Hike	Nov	5-Nov	0	0
BOE MPC Vote Unchanged	Nov	5-Nov	9	9
BOE MPC Vote Cut	Nov	5-Nov	0	0
Halifax House Prices MM	Oct	6-Nov		1.6%

<b>Lower Bound</b>	1.28	Upper Bound	1.31
Forecast	Neutral		

02 Nov 2020 - 06 Nov 2020





# Australian Dollar News

- The aussie had been traded lower last week as investors took flight to other safe assets.
- Regarding the Coronavirus outbreaks in Australia, the country recorded zero cases for first time in five months on Friday (30/10). Therefore, it is likely that restrictions may be eased in the coming days.

Australian Dollar Performance			
<b>Last Week Close</b>	0.71 USD/AUD Monthly High	<b>0.70</b> USD/AUD	
Week Open	0.71 USD/AUD Monthly Low	<b>0.70</b> USD/AUD	
Week Close	0.70 USD/AUD 30 Days Average	<b>0.72</b> USD/AUD	
Weekly High	0.72 USD/AUD 90 Days Average	<b>0.70</b> USD/AUD	
Weekly Low	0.70 USD/AUD YTD Change	-0.38%	

## Australian Dollar Outlook

- Reserve Bank of Australia monetary policy meeting will be held on Tuesday (2/11) and it is foreseen that the bank may cut rate to the level near zero at 0.1% from the already record low of 0.25%. The central bank will release its quarterly statement on monetary policy later on Friday (6/11).
- Besides, markets will focus on the US election as it may largely influence the outlook for aussie.

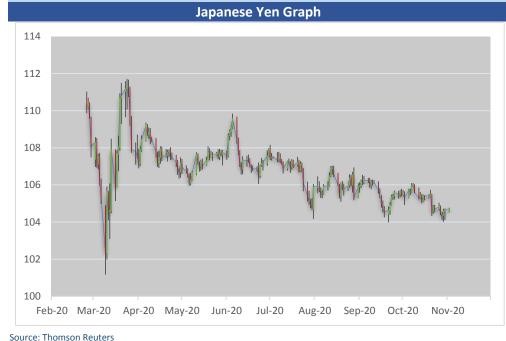
Australian Dollar Economic Events					
Events		Period	Date	Forecast	Previous
AIG Manufacturing Index		Oct	2-Nov		46.7
<b>Building Approvals</b>		Sep	2-Nov	1.3%	-1.6%
Private House Approvals		Sep	2-Nov		4.8%
RBA Cash Rate		Nov	3-Nov	0.10%	0.25%
AIG Construction Index		Oct	4-Nov		45.2
Retail Sales MM		Sep	4-Nov	-1.5%	-4.0%
Retail Trade		Q3	4-Nov	6.0%	-3.4%
Goods/Services Imports		Sep	5-Nov		2%
Goods/Services Exports		Sep	5-Nov		-4%

<b>Lower Bound</b>	0.70	Upper Bound	0.72
Forecast	Depreciation		

02 Nov 2020 - 06 Nov 2020



Japaneseese Yen



### Japanese Yen News

- Last week, the yen fluctuated in response to risks in global market. The currency was in high demand after the President Trump mentioned no stimulus before the election, edging lower to almost 104 level. However, the yen picked up later on as there was a report, showing that the US. economy strongly improved.
- On Thursday (29/10), Bank of Japan (BoJ) remained its current ultraeasy monetary policy in order to support Japan economy in this hard time. However, the bank revised down its economic growth forecasts for the current fiscal year ending March 2021 to a -5.5% from -4.7%.

#### **Japanese Yen Performance Last Week Close** 104.69 JPY/USD Monthly High **104.77** JPY/USD Week Open 104.73 JPY/USD Monthly Low **104.56** JPY/USD **Week Close 107.29** JPY/USD **104.64** JPY/USD **30 Days Average Weekly High** 105.05 JPY/USD 90 Days Average **107.69** JPY/USD Weekly Low 104.01 JPY/USD YTD Change -3.79%

## Japanese Yen Outlook

- Monetary Policy Meeting Minutes will be released on Wednesday (4/11), we will see more details on Japan economic outlook.
- As there are not many economic data on the calendar, we should focus on the US presidential election as it can greatly move the safe-haven yen.

Japanese Yen Economic Events				
Events	Period	Date	Forecast	Previous
Jibun Bank Mfg PMI	Oct	2-Nov		48.0
Services PMI	Oct	5-Nov		46.9
All Household Spending YY	Sep	6-Nov	-10.7%	-6.9%
All Household Spending MM	Sep	6-Nov	2.2%	1.7%
Overtime Pay	Sep	6-Nov		-14.0%
Foreign Bond Investment	31 Oct, w	/ 6-Nov		-1,010.8B
Foreign Invest JP Stock	31 Oct, w	/ 6-Nov		228.4B

<b>Lower Bound</b>	104.11	Upper Bound	106.13
Forecast	Appreciation		

TMU03 0-2021-1333



### IMPORTANT DISCLAIMER

This material was prepared by a Treasury Marketing Unit, Bangkok Bank PCL, only. Any opinions expressed herein may differ from these by other departments. This material is prepared for informational purpose only, not to be an offer to the recipients to purchase or sale any financial instrument. The information herein has been obtained from other public sources and the rates informed are subject to change according to the market condition. The use of any information provided shall be on the recipients' discretion. Opinions and Assumptions in this document constitute the current judgment as of the date of the author only, do not reflect the opinions of Bangkok Bank, and are subject to change without notice. Neither Bangkok Bank nor any of its directors, officers, employees or advisors nor any other person make no representations or warranties of any kind, about the completeness, accuracy, reliability or suitability, of the information contained in this presentation and will not be liable for any loss or damage whatsoever arising from the use of any such information. Each recipient should carefully consider the risks associated and make a determination based upon the recipient's own particular circumstances entering into such transaction.