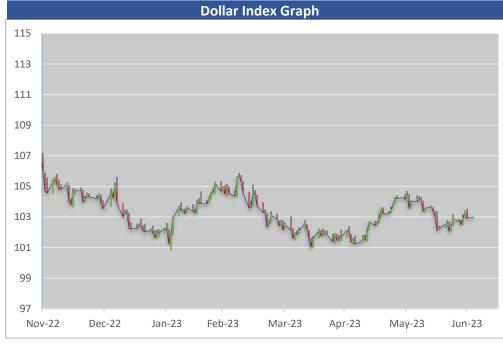
17 Jul 2023 - 21 Jul 2023



Dollar Index



Source: Thomson Reuters

#### **Dollar Outlook**

- At this moment, markets are stil pricing in a 95% chance of a 25 basis point hike to 5.25-5.50% range at the Fed's July 25-26 meeting, CME's FedWatch tool showed, but no more for the rest of the year.
- Focusing on this week, the U.S. will be release the June retail sales report on Tuesday (18/7) and is expected to show an increase of 0.5%, boosted by rebounding auto sales and higher gasoline station sales, indicating that consumer demand remains resilient.
- Investors will also get an update on the health of the housing sector with reports on building permits, housing starts and existing home sales this week. Morover, the Fed entering its blackout period ahead of its July 25-26 meeting.

<b>Lower Bound</b>	98.50	Upper Bound	102.00
Forecast	Neutral		

# Dollar News

- The dollar index drops as Fed official say Fed hiking cycle is likely to come to an end. The Fed need to raise rates further to bring down inflation that is still high, but the end to its current monetary policy tightening cycle is getting close.
- Morover, data showed the rise in U.S. consumer prices and produce prices eased in June, suggesting the Federal Reserve may have to raise interest rates only one more time this year.
- Core U.S. consumer prices rose just 0.2% in June, compared with forecasts for a gain of 0.3%. On an annual basis, U.S. CPI advanced 4.8%, lower than market expectations for a 5% increase. That was also the smallest annual increase in more than two years.
- U.S. producer prices (PPI) inched up 0.1% in June, with the annual increase at 0.1% as well, the smallest year-on-year rise in nearly three years.
- However, at the end of the week, the U.S. dollar edged higher, rebounding from 15-month lows as traders factored in an end of the Federal Reserve's rate hike cycle as inflation eases.

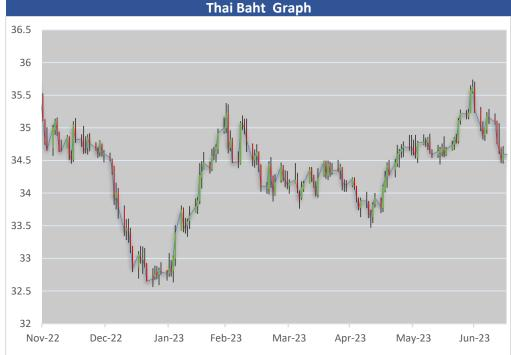
Dollar Index Performance				
Last Week Close	102.27	Monthly High	104.30	
Week Open	102.29	<b>Monthly Low</b>	99.58	
Week Close	99.58	30 Days Average	102.42	
Weekly High	103.57	90 Days Average	102.53	
Weekly Low	99.58	YTD Change	-3.64%	

Next Week's Dollar Index Economic Events					
Events	Period	Date	Forecast	Previous	
NY Fed Manufacturing	Jul	17-Jul	0.00	6.60	
Retail Sales MM	Jun	18-Jul	0.5%	0.3%	
Industrial Production MM	Jun	18-Jul	-0.1%	-0.2%	
NAHB Housing Market Indx	Jul	18-Jul	55	55	
Housing Starts Number	Jun	19-Jul	1.450M	1.631M	
Building Permits: Number	Jun	19-Jul	1.495M	1.496M	
Philly Fed Business Indx	Jul	20-Jul	-9.7	-9.7	
Existing Home Sales	Jun	20-Jul	4.23M	4.23M	
Initial Jobless Clm	10 Jul, w	/e 20-Jul			

17 Jul 2023 - 21 Jul 2023



Thai Baht



Source: Thomson Reuters

#### **Thai Baht Outlook**

- This week, we believe that the political tensions had been widely focus and the baht still move volatile in the near term as the market will focus on the second round of voting for PM is scheduled for July 19.
- We expect that the Thai baht will moved in a sideway, while the resistance stands at 35.00 level.
- Moreover, markets will eyes on the upcoming data trade balance in Thailand that will release on Thursday (20/7)

### Thai Baht News

- The baht rose against US dollar as the dollar lost ground after US Federal Reserve officials signalled their rate-tightening cycle was nearing its end.
- Market participants in Thailand still awaiting Thursday's (13/7) vote to choose the next prime minister. It is not clear whether Move Forward Party leader Pita Limjaroenrat has enough support in the Senate to give him the 376 votes he needs in parliament.
- However, the baht depreciated against the US dollar on Wednesday (12/7) after the Election Commission (EC) resolved to recommend Move Forward leader Pita Limjaroenrat's status as a member of the House of Representatives be terminated because of his past shareholding in iTV and asked the Constitutional Court for a final ruling.
- At the end of the week, The baht was sideway down following Move Forward Party's prime minister candidate Pita Limjaroenrat on Thursday (13/7) failed in his attempt to become Thailand's 30th prime minister. Pita received 323 votes, most of them from his eight-party coalition, falling short of the 375 he required.

Thai Baht Performance						
<b>Last Week Close</b>	<b>35.18</b> THB/USD	Monthly High	<b>35.32</b> THB/USD			
Week Open	<b>34.43</b> THB/USD	<b>Monthly Low</b>	<b>34.26</b> THB/USD			
Week Close	<b>34.59</b> THB/USD	30 Days Average	<b>34.90</b> THB/USD			
Weekly High	<b>35.22</b> THB/USD	90 Days Average	<b>34.47</b> THB/USD			
Weekly Low	<b>34.45</b> THB/USD	YTD Change	-1.04%			

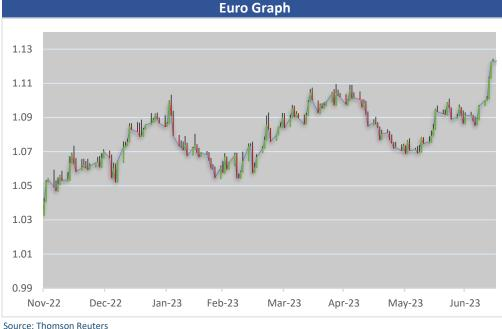
	Next Week's Thai Baht Economic Events					
	Events	Period	Date	Forecast	Previous	
t	Custom-Based Export Data	Jun	20-Jul		-4.60%	
	Custom-Based Import Data	Jun	20-Jul		-3.40%	
	Customs-Based Trade Data	Jun	20-Jul		-1.80B	
	Manufacturing Prod YY	Jun	21-Jul		-3.14%	

<b>Lower Bound</b>	34.00	Upper Bound	35.00
Forecast	Neutral		

17 Jul 2023 - 21 Jul 2023







**Euro Outlook** 

- The euro's strong rally was mainly driven by broad-based weakness in the U.S. dollar, following softer-than-expected U.S. CPI and PPI data. For context, both indicators surprised to the downside, signaling that price pressures in the North American economy are cooling faster than initially envisioned, an encouraging situation for the Federal Reserve.
- In the Eurozone, June CPI data could get some attention, but it is unlikely to be a big source of volatility, as it will be the second and final estimate, which generally incorporates little revisions compared to the flash report.

Euro	Ν	lews	

- The euro rallied against US dollar as euro zone bond yields fell after data showed the U.S. economy created fewer jobs than expected in June, helping support the view that the Federal Reserve may not have much more room to raise interest rates.
- Moreover, US inflation expectations contrast with ECB official's hawkish remarks.
- The data showed that German inflation rose in June, climbing to 6.4% from 6.1% the prior month, interrupting a steady decline since the start of the year.
- However, the euro falls back from 16-month high on Friday (14/7) to 1.1207 USD/EUR, having touched a fresh 16-month peak of 1.1244 USD/EUR before easing after data showed that German wholesale prices fell 2.9% on an annual basis in June, more than expected. This is usually regarded as a leading indicator of consumer price inflation, and the sharp drop will please the European Central Bank given German inflation remains highly elevated.

Euro Index Performance					
<b>Last Week Close</b>	<b>1.0967</b> USD/EUR	Monthly High	<b>1.1256</b> USD/EUR		
Week Open	<b>1.0969</b> USD/EUR	<b>Monthly Low</b>	<b>1.0835</b> USD/EUR		
Week Close	<b>1.1227</b> USD/EUR	30 Days Average	<b>1.0944</b> USD/EUR		
Weekly High	<b>1.1244</b> USD/EUR	90 Days Average	<b>1.0888</b> USD/EUR		
Weekly Low	1.0942 USD/EUR	YTD Change	+5.16%		

Next Week's Euro Economic Events					
Events	Period	Date	Forecast	Previous	
Reserve Assets Total	Jun	17-Jul		1,140.49B	
HICP Final MM	Jun	19-Jul		0.0%	
HICP Final YY	Jun	19-Jul		5.5%	
Current Account NSA,EUR	May	20-Jul		4.20B	
Current Account SA, EUR	May	20-Jul		4.000B	
Consumer Confid. Flash	Jul	20-Jul		-16.1	

<b>Lower Bound</b>	1.1000	Upper Bound	1.1300
Forecast	Appreciation		

17 Jul 2023 - 21 Jul 2023





Source: Thomson Reuters

### **Pound Sterling Outlook**

- Despite last weak numbers, with U.K. inflation running at the highest rate of any major economy, the Bank of England is expected to continue its tightening cycle when it next meets.
- The U.K. is to release June inflation data on Wednesday (19/7) and investors will be watching closely as it will likely determine the size of the Bank of England's next rate hike.
- The headline consumer price index is expected to ease to 8.2% year-over-year from 8.7% in May as food and fuel prices dip. Core inflation is also expected to edge lower, but the services component is expected to hold steady at a post-COVID high of 7.4%.

<b>Lower Bound</b>	1.2950	Upper Bound	1.3150
Forecast	Appreciation		

## **Pound Sterling News**

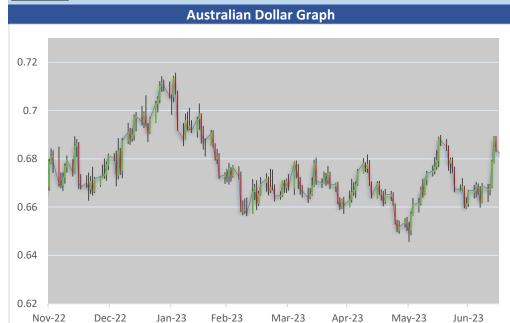
- •The pound sterling similarly firmed against the US dollr as bets that stubborn inflation in the UK will force the Bank of England to raise interest rates to a 25-year high of 6.5% by December.
- Also, U.K. employment data showed that average earnings rose at a record 7.3% in June, putting pressure on the Bank of England to continue tightening interest rates with U.K. inflation already at the highest levels in the G7.
- The pound sterling hit a fresh 15-month peak of 1.3140 USD/GBP earlier on Thursday (13/7) even though data showed that the U.K. economy contracted in May, raising the possibility of a recession later in the year.
- The country's gross domestic product fell 0.1% in May from April, following growth of 0.2% in the previous month, better than the contraction of 0.3% expected.

Pound Sterling Performance					
<b>Last Week Close</b>	<b>1.2836</b> USD/GBP	<b>Monthly High</b>	<b>1.3144</b> USD/GBP		
Week Open	<b>1.2833</b> USD/GBP	<b>Monthly Low</b>	<b>1.2659</b> USD/GBP		
Week Close	<b>1.3086</b> USD/GBP	30 Days Average	<b>1.2753</b> USD/GBP		
Weekly High	<b>1.3144</b> USD/GBP	90 Days Average	<b>1.2527</b> USD/GBP		
Weekly Low	<b>1.2748</b> USD/GBP	YTD Change	+8.27%		

Next Week's Pound Sterling Economic Events				
Events	Period	Date	Forecast	Previous
Core CPI MM	Jun	19-Jul		0.8%
Core CPI YY	Jun	19-Jul		7.1%
CPI MM	Jun	19-Jul		0.7%
CPI YY	Jun	19-Jul		8.7%
Retail Sales MM	Jun	21-Jul		0.3%
Retail Sales Ex-Fuel MM	Jun	21-Jul		0.1%
Retail Sales YY	Jun	21-Jul		-2.1%
House Price Rightmove MM	Jul	17-Jul		0.0%
House Price Rightmove YY	Jul	17-Jul		1.1%

17 Jul 2023 - 21 Jul 2023

Australian Dollar



Source: Thomson Reuters

#### **Australian Dollar Outlook**

- The Australian Dollar has seen some strong bullish momentum recently. The weaker USD has been a key driver to boost many other currencies and commodities.
- This week, market will focus on the employment data on Thursday (20/7).
- On the domestic front, the Australian Government appointed Michelle Bullock to the role of governor of the Reserve Bank of Australia during the week.
- In a recent speech, she remarked that the unemployment rate may need to get to 4.5% well above the current level of 3.6% in order to put the inflation genie back in the bottle.

### **Australian Dollar News**

- The australian dollar gained against the US dollar as weaker US Dollar and higher commodity prices.
- Moreover, the data showed an improvement in consumer sentiment.
- The Melbourne Institute Survey of Consumer Inflationary Expectations report showed that expected inflation remains unchanged in July at 5.2% over the next 12 months, and wage expectations declined to 1.2%.
- Chinese exports dropped 12.4% in June from a year earlier, the biggest drop since February 2020. Imports dropped 6.8%, reflecting weak domestic demand. The numbers add pressure to policymakers to take more action.
- However, the australian dollar fell to 0.6869 USD/AUD on Friday (14/7) amid some uncertainty over monetary policy after the government named Deputy Reserve Bank Governor Michele Bullock as the new central bank governor, the first woman appointed to the role.

Australian Dollar Performance					
Last Week Close	<b>0.6688</b> USD/AUD	Monthly High	<b>0.68940</b> USD/AUD		
Week Open	<b>0.6672</b> USD/AUD	<b>Monthly Low</b>	<b>0.66000</b> USD/AUD		
Week Close	<b>0.6837</b> USD/AUD	30 Days Average	<b>0.66750</b> USD/AUD		
Weekly High	<b>0.6894</b> USD/AUD	90 Days Average	<b>0.67617</b> USD/AUD		
Weekly Low	<b>0.6621</b> USD/AUD	YTD Change	+0.26%		

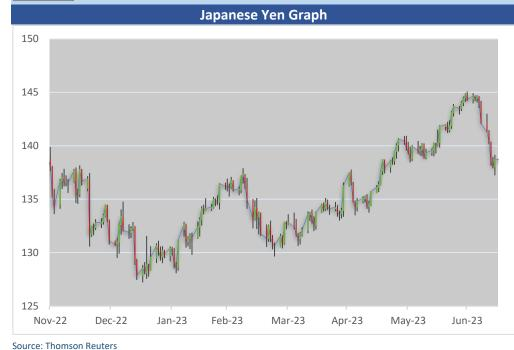
Next Week's Australian Dollar Economic Events				
Events	Period	Date	Forecast	Previous
Employment	Jun	20-Jul		75.9k
Full Time Employment	Jun	20-Jul		61.7k
Unemployment Rate	Jun	20-Jul		3.6%

Lower Bound	0.6700	Upper Bound	0.6950
Forecast	Neutral		

WEEKLY FOREIGN EXCHANGE OUTLOOK 17 Jul 2023 - 21 Jul 2023



Japanesese Yen



#### Japanese Yen News

- The yen dropped below 140 JPY/USD, with the yen moving further away from a recent sevenmonth low as U.S. Treasury yields retreated sharply.
- Morover, there are expectations in the market that the Bank of Japan could tweak its yield-curvecontrol policy at its meeting later this month and this has also been giving a boost to the Japanese yen.
- Japan's top currency diplomat Masato Kanda cited that deflationary norms may be changing. This must be the outcome of the rising contribution of demand-driven aspects in inflationary pressures. Kanda added the government is closely watching FX market moves.

#### **Japanese Yen Performance Last Week Close Monthly High 142.07** JPY/USD **144.93** JPY/USD Week Open **142.18** JPY/USD **Monthly Low 137.26** JPY/USD **Week Close 138.73** JPY/USD **30 Days Average** 133.94 JPY/USD 133.09 JPY/USD **Weekly High 143.00** JPY/USD 90 Days Average Weekly Low 137.23 JPY/USD YTD Change +5.64%

# Japanese Yen Outlook

- On the Japanese Yen, investors are looking for cues on whether the Bank of Japan (BoJ) will continue its ultra-dovish policy stance or tweak its Yield Curve Control (YCC).
- Apart from that Japanese officials are still observing FX moves despite the recent depreciation in the US Dollar against the Japanese Yen.
- There was "no discussion" about exchange rates at a meeting of Group of Seven (G7) finance ministers and central bank chiefs, Japanese Finance Minister Shunichi Suzuki said on Sunday, according to Kyodo News.
- The market will eyes on Japan's trade balance on Thursday (20/7) and CPI on Friday (21/7).

Next Week's Japanese Yen Economic Events					
Events	Period	Date	Forecast	Previous	
Reuters Tankan Man'f Idx	Jul	19-Jul		8	
Reuters Tankan N-Man Idx	Jul	19-Jul		24	
Exports YY	Jun	20-Jul		0.6%	
Imports YY	Jun	20-Jul		-9.8%	
Trade Balance Total Yen	Jun	20-Jul		-1,381.9B	
CPI, Core Nationwide YY	Jun	21-Jul		3.2%	
CPI, Overall Nationwide	Jun	21-Jul		3.2%	

L	ower Bound	137.00	Upper Bound	143.00
F	orecast	Appreciation		



#### IMPORTANT DISCLAIMER

This material was prepared by a Treasury Marketing Unit, Bangkok Bank PCL, only. Any opinions expressed herein may differ from these by other departments. This material is prepared for informational purpose only, not to be an offer to the recipients to purchase or sale any financial instrument. The information herein has been obtained from other public sources and the rates informed are subject to change according to the market condition. The use of any information provided shall be on the recipients' discretion. Opinions and Assumptions in this document constitute the current judgment as of the date of the author only, do not reflect the opinions of Bangkok Bank, and are subject to change without notice. Neither Bangkok Bank nor any of its directors, officers, employees or advisors nor any other person make no representations or warranties of any kind, about the completeness, accuracy, reliability or suitability, of the information contained in this presentation and will not be liable for any loss or damage whatsoever arising from the use of any such information. Each recipient should carefully consider the risks associated and make a determination based upon the recipient's own particular circumstances entering into such transaction.