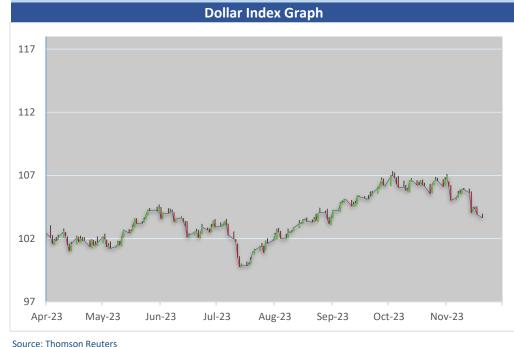
20 Nov 2023 - 24 Nov 2023



Dollar Index



## Dollar Outlook

- It's a holiday-shortened week ahead, as Americans will be celebrating Thanksgiving day on Thursday (23/11), which could lead to minimal volatility and thin trading heading into black Friday.
- However, we will look forward to the Minutes of the Federal Reserve's November meeting and the US existing home sales on Tuesday (21/11) for any impact on the US Dollar valuations.
- Wednesday (22/11) will be a busy day, with a couple of top-tier US data releases in the jobless claims and durable goods orders.
- For Friday (24/11, the S&P global preliminary manufacturing and services PMIs will be release.

<b>Lower Bound</b>	103.00	Upper Bound	104.50
Forecast	Depreciation		

## **Dollar News**

- The dollar fell more than 1% against major currencies after U.S. consumer price data showed the pace of inflation moderating further in October, increasing the odds that the Federal Reserve is done hiking interest rates. In the 12 months through October, the CPI grew by 3.2% after rising 3.7% in September. The benchmark 10-year fell below 4.5%, removing a major support to the dollar's strength this year.
- Morover, both initial jobless claims and industrial production coming in worse than expected. Initial jobless claims rose to 231k for the week ended November 11, while industrial production contracted by 0.6% for the month of November. The data continued to weigh on the US Dollar as market bets that the Federal Reserve will trim interest ratesby mid-2024.

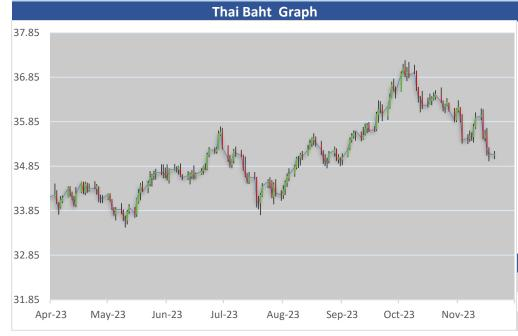
Dollar Index Performance					
<b>Last Week Close</b>	105.86	Monthly High	107.11		
Week Open	105.80	<b>Monthly Low</b>	103.54		
Week Close	103.92	30 Days Average	105.79		
Weekly High	106.01	90 Days Average	104.47		
Weekly Low	103.81	YTD Change	+0.11%		

Next Week's Dollar Index Economic Events						
Events	Period	Date	Forecast	Previous		
Existing Home Sales	Oct	21-Nov	3.93M	3.96M		
Durable Goods	Oct	22-Nov	-3.0%	4.6%		
U Mich Sentiment Final	Nov	22-Nov		60.4		
S&P Global Mfg PMI Flash	Nov	24-Nov		50.0		
S&P Global Svcs PMI Flash	Nov	24-Nov		50.6		
S&P Global Comp Flash PMI	Nov	24-Nov		50.7		
Initial Jobless Clm	13 Nov, v	v/ 22-Nov		231k		

20 Nov 2023 - 24 Nov 2023



Source: Thomson Reuters



# Thai Baht Outlook

- The national economic and social development council is scheduled to announce GDP growth for the third quarter on Monday (20/11), with the rate expected to grow on a quarter-on-quarter and a year-on-year basis. For the second quarter this year, growth was lower than anticipated because of uncertainty surrounding the formation of a new government. Improving economic growth in the third quarter would also support a stronger Thai baht aganst the US dollar.
- The market expects the Fed to cut its policy rate by one percentage point next year. If the Fed reduces its rate earlier than projected, it would ease the bond market's volatility and show clearer signs for the baht's appreciation

## Thai Baht News

- At the begining of last week, the Thai Baht weakened to above 36 against the dollar as renewed concerns surfaced over Thailand's fiscal discipline, after Mr Srettha Thavisin unveiled the government's plan to seek parliament approval for a borrowing bill worth 500 billion baht to fund the 10,000 baht digital wallet stimulus handout on Friday (10/11), leading to outflows from Thai bond and stock markets. Moreover, Fed chair Jerome Powell said on Friday (10/11) that the central bank is leaving the door open for additional interest rate hikes to combat inflation.
- However, the Thai baht appreciated against the dollar after US CPI missed forecasts, increasing investor bets that rates could come back down sooner. In addition, China's August retail sales, jump 7.6% YoY versus 7.0% expected and 5.5% previous. Broader markets have flipped the risk appetite switch to on.

Thai Baht Performance				
<b>Last Week Close</b>	<b>35.73</b> THB/USD	<b>Monthly High</b>	<b>36.33</b> THB/USD	
Week Open	<b>35.96</b> THB/USD	<b>Monthly Low</b>	<b>35.01</b> THB/USD	
Week Close	<b>35.13</b> THB/USD	30 Days Average	<b>35.99</b> THB/USD	
Weekly High	<b>36.15</b> THB/USD	90 Days Average	<b>35.57</b> THB/USD	
Weekly Low	<b>34.96</b> THB/USD	YTD Change	+1.42%	

Next Week's Thai Baht Economic Events						
Events Period Date Forecast Previous						
GDP Growth YY	Q3	20-Nov	2.4%	1.8%		
GDP Growth QQ SA	Q3	20-Nov	1.2%	0.2%		
Custom-Based Export Data	Oct	20-Nov		2.10%		
Custom-Based Import Data	Oct	20-Nov		-8.30%		
Customs-Based Trade Data	Oct	20-Nov		2.10B		

Lower Bound	34.50	Upper Bound	35.50
Forecast	Appreciation		

20 Nov 2023 - 24 Nov 2023



Source: Thomson Reuters



## Euro Outlook

- This week, Eurostat will release the final reading of the October Consumer Price Index (CPI), which is expected to show no surprises. Morover, European Central Bank (ECB) President Christine Lagarde will speak at the Frankfurt European Banking Congress, but her words are unlikely to have a significant impact as the market expects the central bank to keep rates unchanged in the next meetings.
- The euro may remain stuck in the range between 1.0800-1.1000 USD/EUR without a catalyst to keep the euro advance against the greenback going.

ı	Lower Bound	1.0800	Upper Bound	1.1000
ı	Forecast	Appreciation		

### **Euro News**

- At the beginning of last week, the euro gained against the US dollar after ECB President Christine Lagarde said on Friday (10/11) that European Central Bank interest rates kept at a record high for long enough could return inflation to the bank's 2% target.
- However, the euro climbed above 1.0700 USD/EUR as the US dollar recedes after US CPI inflation showed sign of cooling.
- Euro area final inflation data was released last week with no surprises or adjustments to the preliminary number. Despite positives reflected in falling inflation, ECB Member Holzmann refuses to commit to rate cuts or call an end to rate hikes.

Euro Index Performance				
<b>Last Week Close</b>	<b>1.0681</b> USD/EUR	Monthly High	<b>1.0935</b> USD/EUR	
Week Open	<b>1.0682</b> USD/EUR	<b>Monthly Low</b>	<b>1.0518</b> USD/EUR	
Week Close	<b>1.0907</b> USD/EUR	30 Days Average	<b>1.0663</b> USD/EUR	
Weekly High	<b>1.0915</b> USD/EUR	90 Days Average	<b>1.0766</b> USD/EUR	
Weekly Low	<b>1.0663</b> USD/EUR	YTD Change	+2.05%	

Next Week's Euro Economic Events					
Events	Period	Date	Forecast	Previous	
Producer Prices MM	Oct	20-Nov	-0.1%	-0.2%	
Producer Prices YY	Oct	20-Nov		-14.7%	
Consumer Confid. Flash	Nov	22-Nov	-17.5	-17.9	
HCOB Mfg Flash PMI	Nov	23-Nov	43.5	43.1	
HCOB Services Flash PMI	Nov	23-Nov	48.0	47.8	
HCOB Composite Flash PMI	Nov	23-Nov	46.7	46.5	
GDP Detailed QQ SA	Q3	24-Nov	-0.1%	-0.1%	
GDP Detailed YY NSA	Q3	24-Nov		-0.8%	
Ifo Business Climate New	Nov	24-Nov	87.5	86.9	

20 Nov 2023 - 24 Nov 2023



Source: Thomson Reuters



# Pound Sterling Outlook

- Following the top-tier UK data releases, market participants added to their bets on the Bank of England (BoE) cutting interest rate next year, with three 25 basis points (bps) reductions in Bank Rate fully priced in by December 2024 and a first cut fully priced in for June.
- At the start of the week on Monday, BoE Governor Andrew Bailey is due to speak at the Henry Plumb memorial lecture.
- Moreover, the market will be eyes on the preliminary manufacturing and services PMI reports from the United Kingdom on Thursday (23/11).

## **Pound Sterling News**

- The pound sterling was pressured as the UK GDP in the third quarter remained stagnant while investors forecasted a contraction by 0.1%. In the second quarter, the economy grew by 0.2%.
- However, the pound sharply gained against the US dollar to the highest level since mid-September after a US economic data dominated expectations that the US Federal Reserve (Fed) is done with its interest rate hiking cycle. The market sentiment surrounding the Fed policy expectations kept the US Dollar in the back seat alongside US Treasury bond yields, helping the GBP/USD pair regain some of the lost ground.
- The UK CPI rose 4.6% from a year earlier in October, down sharply from the 6.7% rate in September and registering the slowest pace since 2021, the Office for National Statistics said Wednesday (15/11). Meanwhile, the UK ILO Unemployment Rate held steady at 4.2% in the quarter to September.

Pound Sterling Performance				
<b>Last Week Close</b>	<b>1.2222</b> USD/GBP	Monthly High	<b>1.2505</b> USD/GBP	
Week Open	<b>1.2217</b> USD/GBP	<b>Monthly Low</b>	<b>1.2097</b> USD/GBP	
Week Close	<b>1.2461</b> USD/GBP	30 Days Average	1.2242 USD/GBP	
Weekly High	<b>1.2505</b> USD/GBP	90 Days Average	<b>1.2462</b> USD/GBP	
Weekly Low	<b>1.2210</b> USD/GBP	YTD Change	+3.17%	

Next Week's Pound Sterling Economic Events					
Period	Date	Forecast	Previous		
Nov	23-Nov		48.7		
Nov	23-Nov		44.8		
Nov	23-Nov		49.5		
Nov	24-Nov		-30		
Nov	24-Nov		0.9%		
Nov	24-Nov		-3.3%		
	Period Nov Nov Nov Nov	PeriodDateNov23-NovNov23-NovNov23-NovNov24-NovNov24-Nov	PeriodDateForecastNov23-NovNov23-NovNov23-NovNov24-NovNov24-Nov		

<b>Lower Bound</b>	1.2400	Upper Bound	1.2600
Forecast	Appreciation		

20 Nov 2023 - 24 Nov 2023





## Australian Dollar Outlook

- This week, the focus will be on manufacturing and service PMI data on Thursday (23/11).
- Last week, Australian labor market numbers left the door open for more RBA rate hikes.
- Australian wage growth and employment numbers tilted monetary policy divergence toward the Australian dollar. However, signs of a deteriorating global macroeconomic environment could cap the upside over the near term.

#### **Australian Dollar News**

- Last week, the Australian dollar gained againt the US dollar after recent US economic data is showing signs of weakness, the US continuous jobless claims data rose to levels last seen roughly two years ago alongside an initial claims beat.
- Australian jobs market stays strong but not enough to extend AUD upside.
- Data from Australia showed that employment rose by 55,000 in October, surpassing the consensus estimate of 20,000 and significantly higher than the revised figure of 7,800 from the previous month (originally reported as 6,700). Most of the job gains were in part-time positions. The unemployment rate rose from 3.6% to 3.7% as expected.

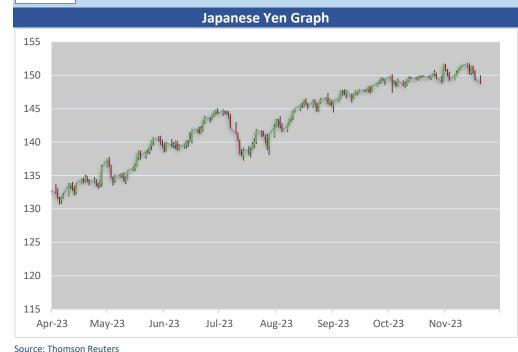
Australian Dollar Performance				
<b>Last Week Close</b>	<b>0.6364</b> USD/AUD	<b>Monthly High</b>	<b>0.65620</b> USD/AUD	
Week Open	<b>0.6343</b> USD/AUD	<b>Monthly Low</b>	<b>0.63190</b> USD/AUD	
Week Close	<b>0.6508</b> USD/AUD	30 Days Average	<b>0.64265</b> USD/AUD	
Weekly High	<b>0.6541</b> USD/AUD	90 Days Average	<b>0.65886</b> USD/AUD	
Weekly Low	<b>0.6342</b> USD/AUD	YTD Change	-3.80%	

Next Week's Australian Dollar Economic Events				
Events	Period	Date	Forecast	Previous
Composite Leading Idx MM	Oct	22-Nov		0.07%
Judo Bank Mfg PMI Flash	Nov	23-Nov		48.2
Judo Bank Svs PMI Flash	Nov	23-Nov		47.9
Judo Bank Comp PMI Flash	Nov	23-Nov		47.6

<b>Lower Bound</b>	0.6450	Upper Bound	0.6650	
Forecast	Appreciation			

WEEKLY FOREIGN EXCHANGE OUTLOOK 20 Nov 2023 - 24 Nov 2023

Japanesese Yen



# Japanese Yen Outlook This week, Japanese inflation will be key due to it

• This week, Japanese inflation will be key due to its significance in determining BoJ policy going forward. The BoJ has frequently reinforced the fact that they need to see inflation consistently above the 2% target rate before looking to alter policy, and with forecasts scheduled to push higher, this may stoke easing policy measures from the central bank.

## Japanese Yen News

- At the begining of the week, the Japanese yen weakened above 151.60 against the dollar, the highest since Nov. 1. Traders remained on alert for potential intervention in the Japanese currency, which is near a one-year low of 151.74 reached last week. The yen is on track for its worst week since August, with the dollar gaining 1.48% against the currency last week.
- However, the Japanese yen gained towards to 150.90 against the dollar amid soft US CPI data, which fueled a decline in US Treasury yields and hawkish bets on the Federal Reserve.
- But Bank of Japan Governor Kuzuo Ueda on Friday (17/11) stressed on the need to maintain an ultra-dovish stance, presenting little near-term relief for the yen. Ueda's comment also came just a few days after data showed Japan's economy shrank much more than expected in the September quarter

<b>Last Week Close</b>	<b>151.50</b> JPY/USD	<b>Monthly High</b>	<b>151.92</b> JPY/USD
Week Open	<b>151.51</b> JPY/USD	<b>Monthly Low</b>	<b>148.70</b> JPY/USD
Week Close	<b>149.62</b> JPY/USD	30 Days Average	<b>141.74</b> JPY/USD
Weekly High	<b>151.92</b> JPY/USD	90 Days Average	<b>138.44</b> JPY/USD
Weekly Low	<b>149.18</b> JPY/USD	YTD Change	+13.52%

Next Week's Japanese Yen Economic Events					
Events	Period	Date	Forecast	Previous	
CPI, Core Nationwide YY	Oct	24-Nov		2.8%	
CPI, Overall Nationwide	Oct	24-Nov		3.0%	
JibunBK Mfg PMI Flash SA	Nov	24-Nov		48.7	
JibunBK Comp Op Flash SA	Nov	24-Nov		50.5	
JibunBK SVC PMI Flash SA	Nov	24-Nov		51.6	
Leading Indicator Revised	Sep	24-Nov		-0.5	

<b>Lower Bound</b>	148.00	Upper Bound	150.00
Forecast	Appreciation		



#### IMPORTANT DISCLAIMER

This material was prepared by a Treasury Marketing Unit, Bangkok Bank PCL, only. Any opinions expressed herein may differ from these by other departments. This material is prepared for informational purpose only, not to be an offer to the recipients to purchase or sale any financial instrument. The information herein has been obtained from other public sources and the rates informed are subject to change according to the market condition. The use of any information provided shall be on the recipients' discretion. Opinions and Assumptions in this document constitute the current judgment as of the date of the author only, do not reflect the opinions of Bangkok Bank, and are subject to change without notice. Neither Bangkok Bank nor any of its directors, officers, employees or advisors nor any other person make no representations or warranties of any kind, about the completeness, accuracy, reliability or suitability, of the information contained in this presentation and will not be liable for any loss or damage whatsoever arising from the use of any such information. Each recipient should carefully consider the risks associated and make a determination based upon the recipient's own particular circumstances entering into such transaction.